# Plutonium Health Effects: Basics

Robert M. Gould, MD, President SF-Bay Area Chapter Physicians for Social Responsibility rmgould1@yahoo.com

Plutonium in Livermore:
Ethical Decision Making
Livermore, CA
October 9, 2004



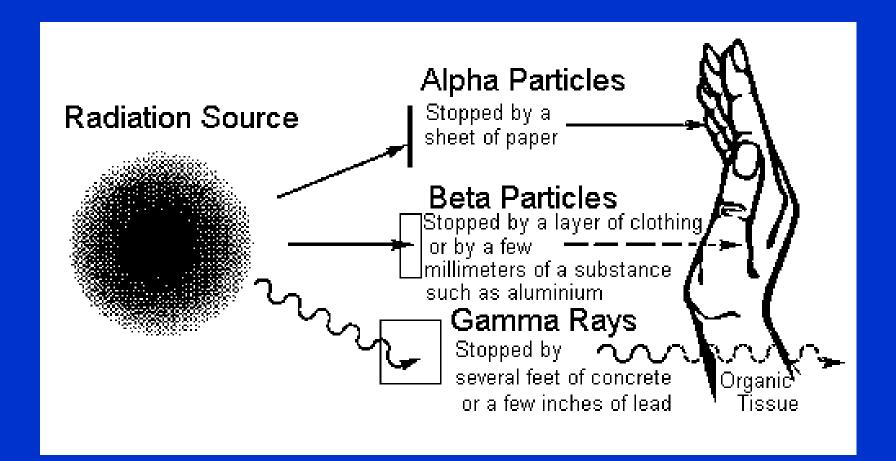


# **Ionizing Radiation: Health Effects**

• Deterministic (Non-stochastic): Appear if minimum radiation dose is exceeded, severity increasing with dose. Single radiation doses over about 1 sievert: radiation sickness (nausea, vomiting, diarrhea), radiation burns

Random (Stochastic): Radiation doses less than 1 sievert. Cancer, genetic damage: may appear decades after exposure

#### Radiation

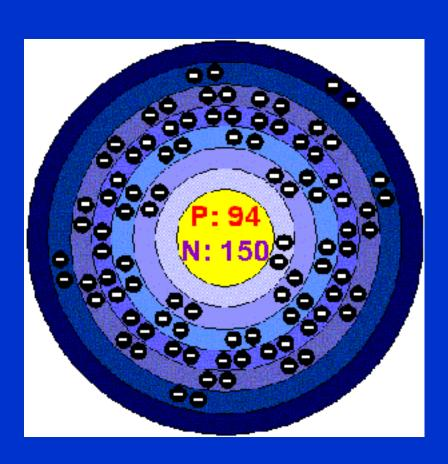


#### Plutonium



- Solid under normal conditions
- Pu-239 present only in trace amounts in nature
- Over 1,200 metric tons produced since WWII in military and commercial programs
- DOE: 100 million gallons high level waste

### Plutonium



#### **Isotope Half Life**

Pu-236

2.87 years

Pu-237

45.2 days

Pu-238

87.7 years

Pu-239

#### 24100.0 years

Pu-240

6560.0 years

Pu-241

14.4 years

Pu-242

375000.0 years

Pu-243

4.95 hours

Pu-244

8.0E7 years

Pu-245

10.5 hours

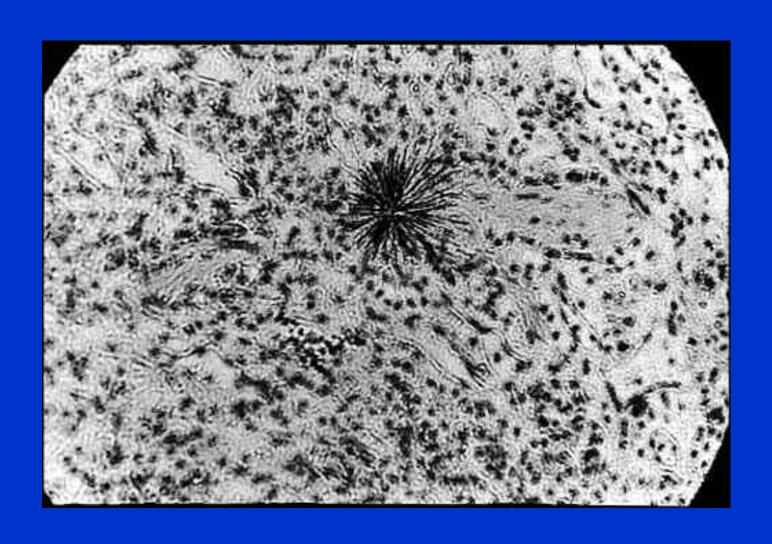
Pu-246

10.85 days

### Plutonium 239: Health Dangers

- Greatest health danger from inhalation, especially in form of insoluble Pu-239 oxide
- Absorption into bloodstream from cuts and abrasions
- Risk from absorption into body via ingestion generally much lower than inhalation
- In general, larger particles produce smaller amount of biological damage and pose smaller risk of disease

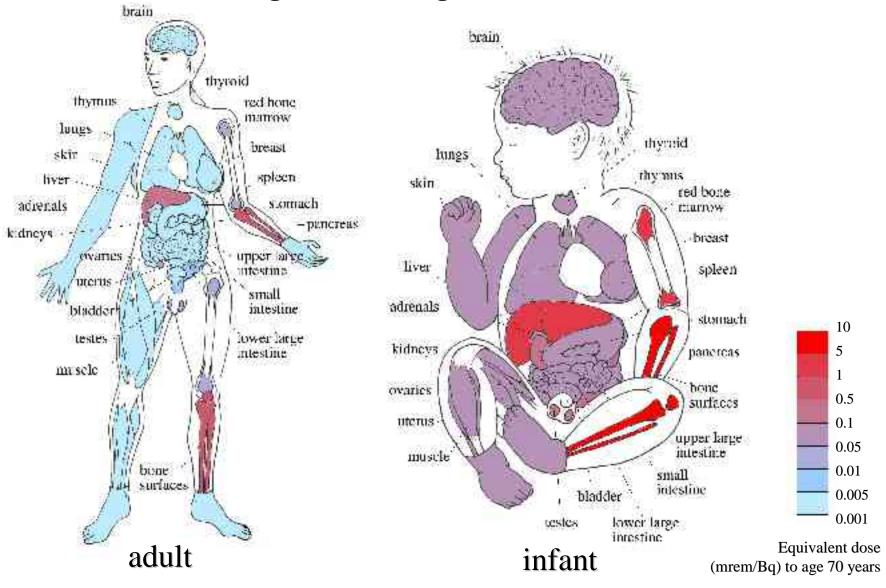
## Plutonium: Alpha Tracks



### **Ionizing Radiation: Cancer**

- Genetic damage can occur in any cell, so cancer can occur in many sites
- Effects depend in part on route of exposure: x-Rays or gamma radiation can effect DNA in blood-forming cells or varius organs with delayed effects
- Many pathways: solubility, specific organ accumulation

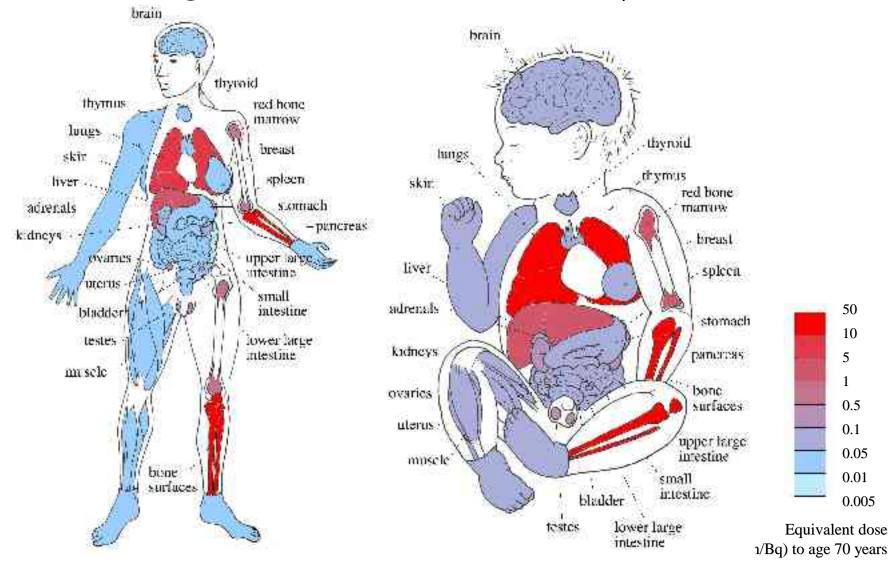
#### Organ doses of ingested Pu-239



Drawn by Abel Russ, Community-Based Hazard Management Program at Clark University

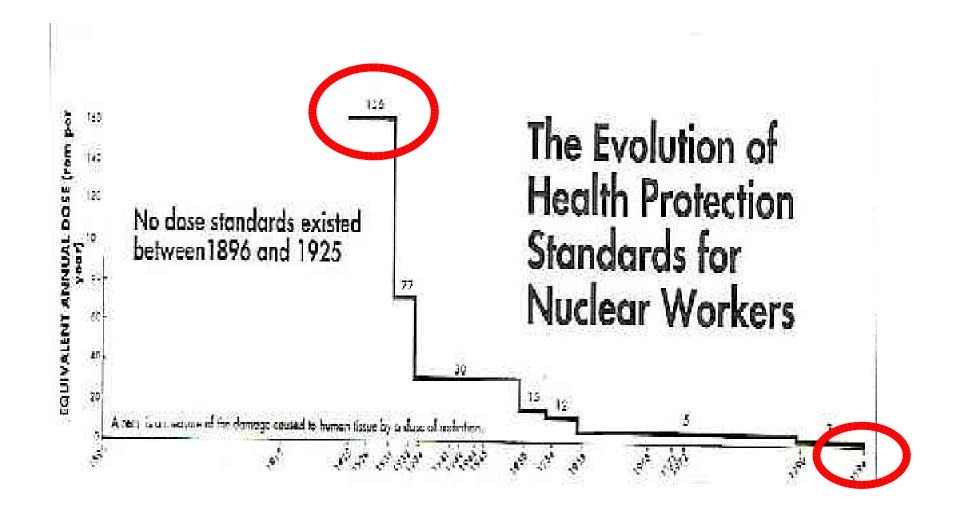
(values from ICRP publication 67 (1993)).

#### Organ doses of inhaled Pu-239 Oxides, 1 µm diameter

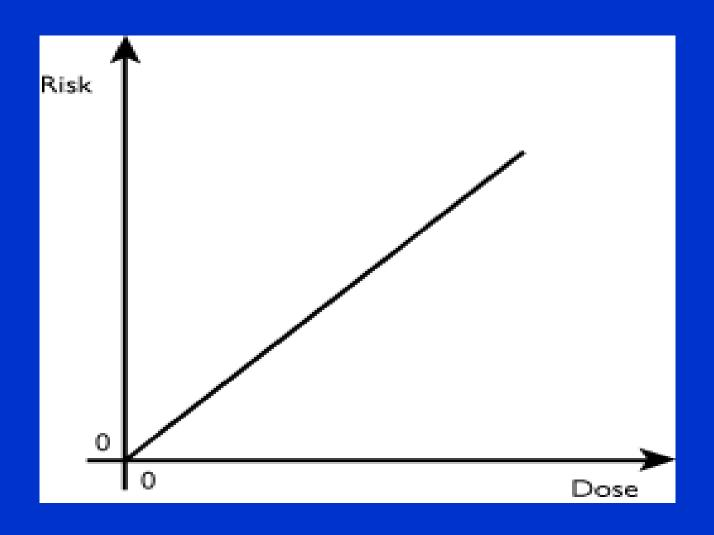


Drawn by Abel Russ, Community-Based Hazard Management Program at Clark University

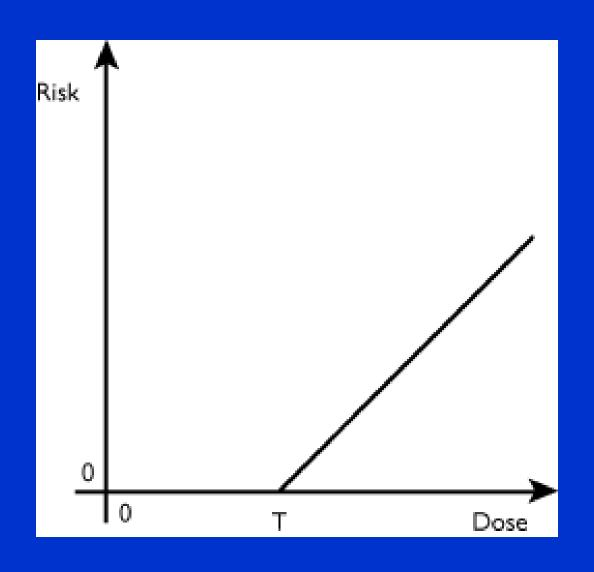
(values from RAC report No. 5-CDPHE-RFP-1998-FINAL(Rev.2) (2000): Assessing Risks of Exposure to Plutonium)



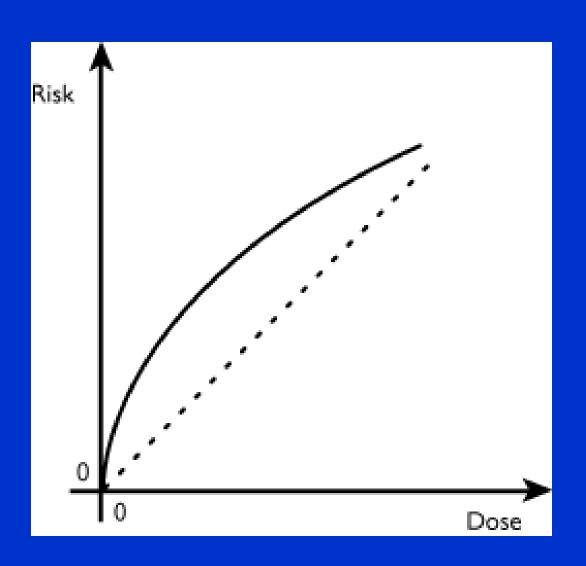
### Linear No-Threshold Hypothesis



# Threshold Hypothesis



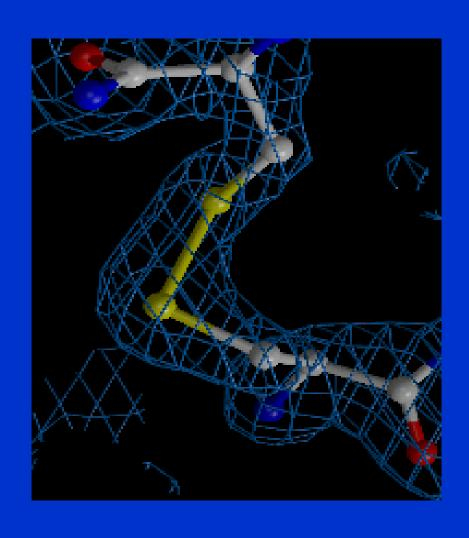
## Supralinear Hypothesis



#### Plutonium in Livermore Parks

- Big Trees Park: Discovered in 1993 when EPA checking background plutonium values in the vicinity of LLNL
- Plutonium found at greater concentration than what would have been expected from global fallout alone
- Issue of elevated levels of plutonium at Sycamore Grove and Sunflower Parks
- Potential Exposure Pathways: Inhalation and Ingestion (children)

## Radiation-Genetic Damage



# PRECAUTIONARY PRINCIPLE

"When an activity raises threats of harm to human health or the environment, precautionary measures should be taken even if some cause and effect relationships are not fully established scientifically."

Wingspread Statement